

DESTIN™ 6636

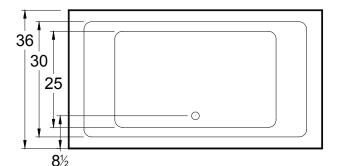


DIMENSIONS

 $66" \times 36" \times 22" (1676 \times 914 \times 559 \text{ mm})$ Gallon to Overflow = 90 (Liters = 341)

MATERIAL

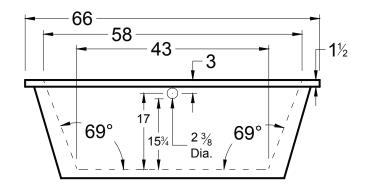
Acrylic

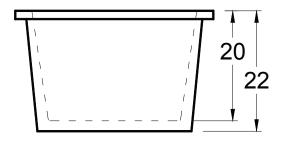


TUB FLOOR

Non-Textured

UNDERMOUNT: No





APPROVALS & COMPLIANCE





Americh products meet or exceed the following standards:

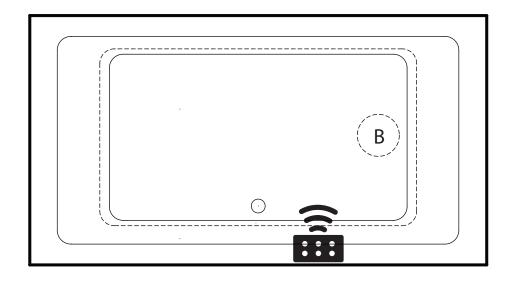
- Underwriters Laboratories (UL)
- Underwriters Laboratories Canada (cUL)
- · Canadian Standards Association (CSA)
- ANSI Z124.1 ANSI A112-19.7
- ANSI A112.19.8

Contact Americh for additional approvals.

BATHING SYSTEMS LEGEND







Airbath System III Blower must be remotely located (Diagram is required for custom blower connection locations)

STANDARD EQUIPMENT

- Americh Remote Control (with AirBath System only)
- Integral Waste & Overflow in polished chrome trim Note: Available with PB, PN, SN, ORB or WH trim at no addition al charge if specified at time of order. (Requests after order is shipped are subject to \$75 charge for trim.)

INSTALLATION TIPS

- Install product according to Owners Manual and local codes.
- Hot water supply should be 65-75% of tub capacity or greater.
 Always consult your local plumber for recommendations as installations will vary.

OPTIONAL ACCESSORIES

- Dual Color (Premium Color Upcharge)
- Pillows: 12" Angle
- Lo Profile Tub Edge
- Waste & Overflow Upgrades
- Linear Waste & Overflow

ELECTRICAL REQUIREMENTS

Americh recommends one 20 amp ground fault circuit interrupter (GFCI) for each power supply provided with the bathtub.